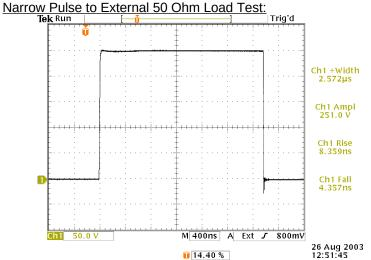
## **PULSE GENERATOR**

## PERFORMANCE CHECK

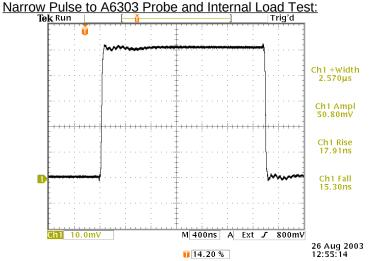
Model: AVR-3-PW-C-P-TEK2

S.N.: 10709

Date: August 26, 2003



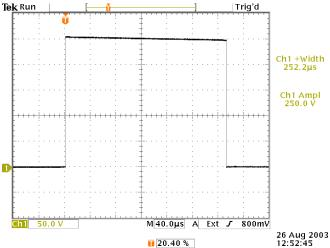
Output of "OUT" connector, terminated into an external 50 Ohm load. Viewed with TDS3052 scope. 50V/div, 400 ns/div.



Output of A6303 probe, viewed with TDS3052 scope. The A6303 probe is clamped to the shorting bar.

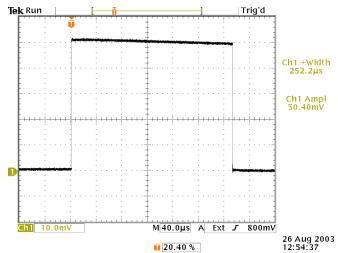
- a) Output Signal Amplitude: 0 250 Volts to 50 Ohms (i.e., 0 to +5 Amps)
- b) Pulse Width: 0.25  $250 \mu s$  (maximum duty cycle 0.25%)
- c) Rise Time: < 10 ns (20-80%)
- d) Fall Time: < 10 ns (80-20%)
- e) PRF: 0 10 kHz (maximum duty cycle 0.25%)
- f) Jitter, Stability: OK
- g) Prime Power: 120/240V AC, 50-60 Hz.
- h) Adjustments made: None required.

## Wide Pulse to External 50 Ohm Load Test:



Output of "OUT" connector, terminated into an external 50 Ohm load. Viewed with TDS3052 scope. 50V/div, 40 us/div.

## Wide Pulse to A6303 Probe and Internal Load Test:



Output of A6303 probe, viewed with TDS3052 scope. The A6303 probe is clamped to the shorting bar.

Rise, fall time reference levels: 20%, 80%.